

Data Sheet July 1999 File Number 4759

# Radiation Hardened 8-Input NAND Gate

The Radiation Hardened ACS30MS is an 8-Input NAND Gate. A HIGH level on all inputs results in a LOW level on the  $\overline{Y}$  output. A LOW level on any input results in a HIGH level on the  $\overline{Y}$  output. All inputs are buffered and the outputs are designed for balanced propagation delay and transition times.

The ACS30MS is fabricated on a CMOS Silicon on Sapphire (SOS) process, which provides an immunity to Single Event Latch-up and the capability of highly reliable performance in any radiation environment. These devices offer significant power reduction and faster performance when compared to ALSTTL types.

Specifications for Rad Hard QML devices are controlled by the Defense Supply Center in Columbus (DSCC). The SMD numbers listed below must be used when ordering.

Detailed Electrical Specifications for the ACS30MS are contained in SMD 5962-98631. A "hot-link" is provided on our homepage for downloading.

http://www.intersil.com/spacedefense/spaceselect.htm

## **Features**

- QML Qualified Per MIL-PRF-38535 Requirements
- 1.25 Micron Radiation Hardened SOS CMOS
- Radiation Environment
  - Latch-Up Free Under Any Conditions

  - SEU LET Threshold ......>100MeV/(mg/cm<sup>2</sup>)
- Input Logic Levels. . . .  $V_{IL} = (0.3)(V_{CC}), V_{IH} = (0.7)(V_{CC})$
- Quiescent Supply Current . . . . . . . . . . 5.0μA (Max)

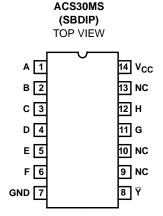
# **Applications**

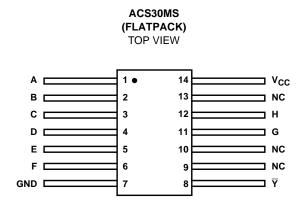
- High Speed Control Circuits
- · Sensor Monitoring
- · Low Power Designs

# **Ordering Information**

ORDERING NUMBER	INTERNAL MARKETING NUMBER	TEMP. RANGE (°C)	PACKAGE	DESIGNATOR
5962F9863101VCC	ACS30DMSR-03	-55 to 125	14 Ld SBDIP	CDIP2-T14
ACS21D/SAMPLE-03	ACS30D/SAMPLE-03	25	14 Ld SBDIP	CDIP2-T14
5962F9863101VXC	ACS30KMSR-03	-55 to 125	14 Ld Flatpack	CDFP3-F14
ACS21K/SAMPLE-03	ACS30K/SAMPLE-03	25	14 Ld Flatpack	CDFP3-F14
5962F9863101V9A	ACS30HMSR-03	25	Die	NA

# **Pinouts**





### Die Characteristics

## **DIE DIMENSIONS:**

Size:  $2390\mu m \times 2390\mu m$  (94 mils x 94 mils) Thickness:  $525\mu m \pm 25\mu m$  (20.6 mils  $\pm 1$  mil) Bond Pad:  $110\mu m \times 110\mu m$  (4.3 x 4.3 mils)

# **METALLIZATION: AI**

Metal 1 Thickness:  $0.7\mu m \pm 0.1\mu m$ Metal 2 Thickness:  $1.0\mu m \pm 0.1\mu m$ 

#### SUBSTRATE POTENTIAL

Unbiased Insulator

### PASSIVATION:

Type: Phosphorous Silicon Glass (PSG)

Thickness:  $1.30\mu m \pm 0.15\mu m$ 

## **SPECIAL INSTRUCTIONS**

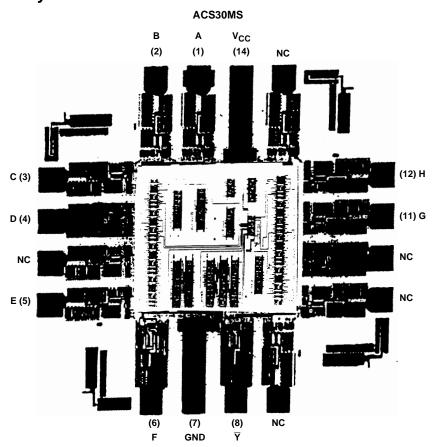
Bond V<sub>CC</sub> First

## ADDITIONAL INFORMATION:

Worst Case Current Density: <2.0 x 10<sup>5</sup> A/cm<sup>2</sup>

Transistor Count: 86

# Metallization Mask Layout



All Intersil semiconductor products are manufactured, assembled and tested under ISO9000 quality systems certification.

Intersil semiconductor products are sold by description only. Intersil Corporation reserves the right to make changes in circuit design and/or specifications at any time without notice. Accordingly, the reader is cautioned to verify that data sheets are current before placing orders. Information furnished by Intersil is believed to be accurate and reliable. However, no responsibility is assumed by Intersil or its subsidiaries for its use; nor for any infringements of patents or other rights of third parties which may result from its use. No license is granted by implication or otherwise under any patent or patent rights of Intersil or its subsidiaries.

For information regarding Intersil Corporation and its products, see web site www.intersil.com

# Sales Office Headquarters

NORTH AMERICA

Intersil Corporation P. O. Box 883, Mail Stop 53-204 Melbourne, FL 32902

TEL: (321) 724-7000 FAX: (321) 724-7240

# **EUROPE**

Intersil SA
Mercure Center
100, Rue de la Fusee
1130 Brussels, Belgium
TEL: (32) 2.724.2111
FAX: (32) 2.724.22.05

### ASIA

Intersil (Taiwan) Ltd.
7F-6, No. 101 Fu Hsing North Road
Taipei, Taiwan
Republic of China
TEL: (886) 2 2716 9310
FAX: (886) 2 2715 3029