1N5400 thru 1N5408

1N5404 and 1N5406 are Preferred Devices

Axial-Lead Standard Recovery Rectifiers

Lead mounted standard recovery rectifiers are designed for use in power supplies and other applications having need of a device with the following features:

- High Current to Small Size
- High Surge Current Capability
- Low Forward Voltage Drop
- Void–Free Economical Plastic Package
- Available in Volume Quantities
- Plastic Meets UL 94V–0 for Flammability

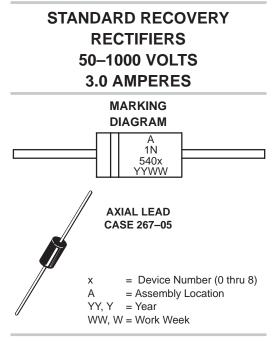
Mechanical Characteristics

- Case: Epoxy, Molded
- Weight: 1.1 gram (approximately)
- Finish: All External Surfaces Corrosion Resistant and Terminal Leads are Readily Solderable
- Lead and Mounting Surface Temperature for Soldering Purposes: 220°C Max. for 10 Seconds, 1/16″ from case
- Polarity: Cathode Indicated by Polarity Band
- Marking: 1N5400, 1N5401, 1N5402, 1N5404, 1N5406, 1N5407, 1N5408



ON Semiconductor

http://onsemi.com



ORDERING INFORMATION

Device	Package	Shipping
1N5400	Axial Lead	500/Box
1N5400RL	Axial Lead	1200 Tape & Reel
1N5401	Axial Lead	500/Box
1N5401RL	Axial Lead	1200 Tape & Reel
1N5402	Axial Lead	500/Box
1N5402RL	Axial Lead	1200 Tape & Reel
1N5404	Axial Lead	500/Box
1N5404RL	Axial Lead	1200 Tape & Reel
1N5406	Axial Lead	500/Box
1N5406RL	Axial Lead	1200 Tape & Reel
1N5407	Axial Lead	500/Box
1N5407RL	Axial Lead	1200 Tape & Reel
1N5408	Axial Lead	500/Box
1N5408RL	Axial Lead	1200 Tape & Reel

Preferred devices are recommended choices for future use and best overall value.

1N5400 thru 1N5408

MAXIMUM RATINGS

Rating	Symbol	1N5400	1N5401	1N5402	1N5404	1N5406	1N5407	1N5408	Unit
Peak Repetitive Reverse Voltage Working Peak Reverse Voltage DC Blocking Voltage	Vrrm V _{RWM} Vr	50	100	200	400	600	800	1000	Volts
Non-repetitive Peak Reverse Voltage	V _{RSM}	100	200	300	525	800	1000	1200	Volts
Average Rectified Forward Current (Single Phase Resistive Load, 1/2" Leads, T _L = 105°C)	ΙO	3.0						Amp	
Non-repetitive Peak Surge Current (Surge Applied at Rated Load Conditions)	IFSM	200 (one cycle)					Amp		
Operating and Storage Junction Temperature Range	Т _Ј T _{stg}	- 65 to +170 - 65 to +175					°C		

THERMAL CHARACTERISTICS

Characteristic		Тур	Unit
Thermal Resistance, Junction to Ambient (PC Board Mount, 1/2" Leads)	$R_{\theta}JA$	53	°C/W

ELECTRICAL CHARACTERISTICS

Characteristic	Symbol	Min	Тур	Мах	Unit
Forward Voltage (I _F = 3.0 Amp, $T_A = 25^{\circ}C$)	٧F	-	-	1.0	Volts
Reverse Current (Rated dc Voltage) $T_A = 25^{\circ}C$ $T_A = 150^{\circ}C$	IR	-	-	10 100	μΑ

Ratings at 25°C ambient temperature unless otherwise specified.

60 Hz resistive or inductive loads.

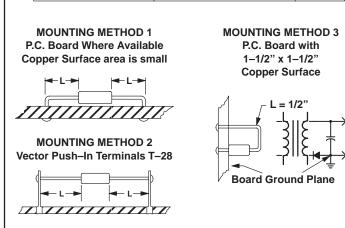
For capacitive load, derate current by 20%.

NOTE 1 — AMBIENT MOUNTING DATA

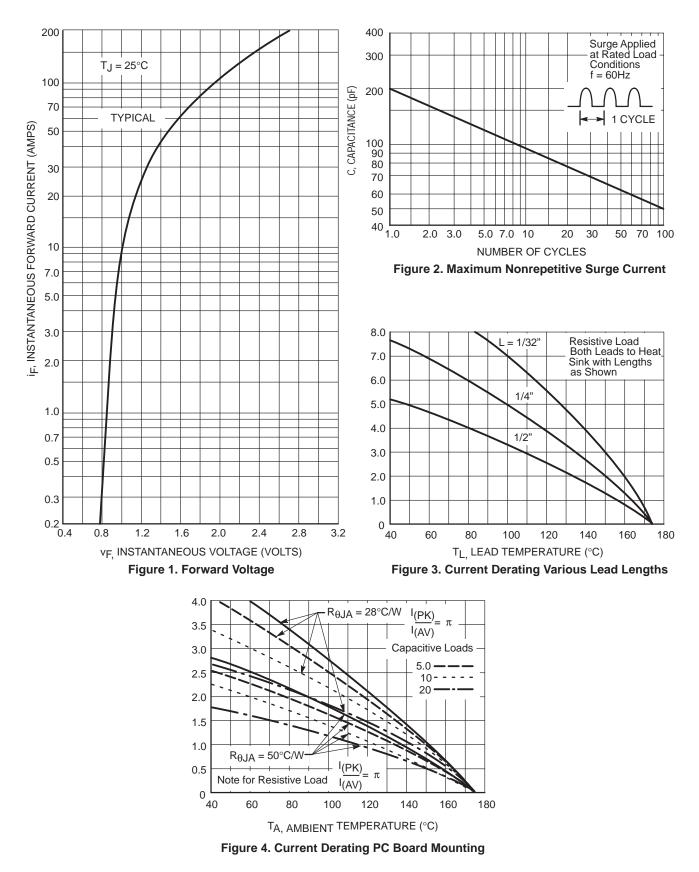
Data shown for thermal resistance junction–to–ambient ($R_{\theta JA}$) for the mountings shown is to be used as typical guideline values for preliminary engineering or in case the tie point temperature cannot be measured.

TYPICAL VALUES FOR	$R_{\theta JA}$ IN STILL AIR
--------------------	------------------------------

Mounting	Lea	R _θ JA			
Method	1/8	1/4	1/2	3/4	
1	50	51	53	55	°C/W
2	58	59	61	63	°C/W
3	28				°C/W

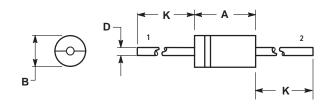


1N5400 thru 1N5408



PACKAGE DIMENSIONS

AXIAL LEAD CASE 267-05 **ISSUE G**



NOTES: 1. DIMENSIONING AND TOLERANCING PER ANSI Y14.5M, 1982. 2. CONTROLLING DIMENSION: INCH.

	INC	HES	MILLIMETERS		
DIM	MIN MAX		MIN	MAX	
Α	0.287	0.374	7.30	9.50	
В	0.189	0.209	4.80	5.30	
D	0.047	0.051	1.20	1.30	
К	1.000		25.40		

STYLE 1: PIN 1. CATHODE (POLARITY BAND) 2. ANODE

are trademarks of Semiconductor Components Industries, LLC (SCILLC). SCILLC reserves the right to make changes ON Semiconductor and without further notice to any products herein. SCILLC makes no warranty, representation or guarantee regarding the suitability of its products for any particular purpose, nor does SCILLC assume any liability arising out of the application or use of any product or circuit, and specifically disclaims any and all liability, specifications can and do vary in different applications and actual performance may vary over time. All operating parameters, including "Typical" specifications can and do vary in different applications and actual performance may vary over time. All operating parameters, including "Typical" specifications can and the vary of the rights of others. SCILLC products are not designed, intended, or authorized for use as components in systems intended for surgical implant into the body, or other applications intended to support or sustain life, or for any other application in which the failure of the SCILLC product could create a situation where personal injury or death may occur. Should Buyer purchase or use SCILLC products for any such unintended or unauthorized application, Buyer shall indemnify and hold SCILLC and its officers, employees, subsidiaries, affiliates, and distributors harmless against all claims, costs, damages, and expenses, and reasonable attorney fees arising out of, directly or indirectly, any claim of personal injury or death associated with such unintended or unauthorized use, even if such claim alleges that SCILLC was negligent regarding the design or manufacture of the part. SCILLC is an Equal Opportunity/Affirmative Action Employer.

PUBLICATION ORDERING INFORMATION

NORTH AMERICA Literature Fulfillment:

Literature Distribution Center for ON Semiconductor P.O. Box 5163, Denver, Colorado 80217 USA Phone: 303-675-2175 or 800-344-3860 Toll Free USA/Canada Fax: 303-675-2176 or 800-344-3867 Toll Free USA/Canada Email: ONlit@hibbertco.com Fax Response Line: 303-675-2167 or 800-344-3810 Toll Free USA/Canada

N. American Technical Support: 800-282-9855 Toll Free USA/Canada

EUROPE: LDC for ON Semiconductor - European Support German Phone: (+1) 303-308-7140 (M-F 1:00pm to 5:00pm Munich Time)

Email: ONlit-german@hibbertco.com

- Phone: (+1) 303-308-7141 (M-F 1:00pm to 5:00pm Toulouse Time) French Email: ONlit-french@hibbertco.com
- English Phone: (+1) 303-308-7142 (M-F 12:00pm to 5:00pm UK Time) Email: ONlit@hibbertco.com

EUROPEAN TOLL-FREE ACCESS*: 00-800-4422-3781 *Available from Germany, France, Italy, England, Ireland

CENTRAL/SOUTH AMERICA:

Spanish Phone: 303–308–7143 (Mon–Fri 8:00am to 5:00pm MST) Email: ONlit-spanish@hibbertco.com

ASIA/PACIFIC: LDC for ON Semiconductor - Asia Support Phone: 303-675-2121 (Tue-Fri 9:00am to 1:00pm, Hong Kong Time) Toll Free from Hong Kong & Singapore: 001-800-4422-3781 Email: ONlit-asia@hibbertco.com

JAPAN: ON Semiconductor, Japan Customer Focus Center 4-32-1 Nishi-Gotanda, Shinagawa-ku, Tokyo, Japan 141-0031 Phone: 81-3-5740-2745 Email: r14525@onsemi.com

ON Semiconductor Website: http://onsemi.com

For additional information, please contact your local Sales Representative.