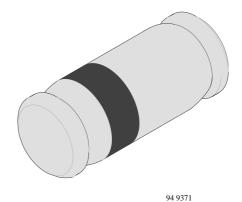


## **Silicon Planar Diodes**

#### **Features**

• Very low reverse current



## **Applications**

Protection circuits, time delay circuits, peak follower circuits, logarithmic amplifiers

er circuits, logarithmic amplifiers

### **Absolute Maximum Ratings**

 $T_j = 25^{\circ}C$ 

Parameter	Test Conditions	Type Symbol		Value	Unit
Reverse voltage		BAQ33	$V_{R}$	30	V
		BAQ34	$V_{R}$	60	V
		BAQ35	$V_{R}$	125	V
Peak forward surge current	t <sub>p</sub> =1µs		I <sub>FSM</sub>	2	A
Forward current			$I_{\mathrm{F}}$	200	mA
Junction temperature			$T_j$	200	°C
Storage temperature range			T <sub>stg</sub>	<b>−65+200</b>	°C

## **Maximum Thermal Resistance**

 $T_j = 25^{\circ}C$ 

Parameter	Test Conditions	Symbol	Value	Unit
Junction ambient on PC board 50mmx50mmx1.6mm		$R_{thJA}$	500	K/W



#### **Characteristics**

 $T_i = 25^{\circ}C$ 

Parameter	Test Conditions	Type	Symbol	Min	Тур	Max	Unit
Forward voltage	I <sub>F</sub> =100mA		$V_{\mathrm{F}}$			1	V
Reverse current	$E \leq 300lx, V_R$		$I_R$		1	3	nA
	$E \le 3001x, V_R, T_j = 125 ^{\circ}C$		$I_R$			0.5	μΑ
	$E \le 300lx, V_R = 15V$	BAQ33	$I_R$		0.5	1	nA
	$E \le 300lx, V_R = 30V$	BAQ34	$I_R$		0.5	1	nA
	$E \le 300lx, V_R = 60V$	BAQ35	$I_R$		0.5	1	nA
Breakdown voltage	$I_R = 5\mu A, t_p/T = 0.01,$	BAQ33	V <sub>(BR)</sub>	40			V
	t <sub>p</sub> =0.3ms	BAQ34	$V_{(BR)}$	70			V
		BAQ35	V <sub>(BR)</sub>	140			V
Diode capacitance	$V_R=0$ , $f=1MHz$		$C_{D}$			3	pF

## Typical Characteristics $(T_j = 25^{\circ}C \text{ unless otherwise specified})$

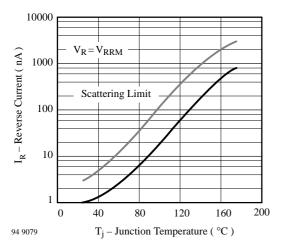


Figure 1. Reverse Current vs. Junction Temperature

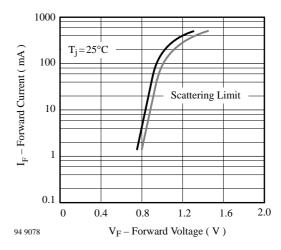
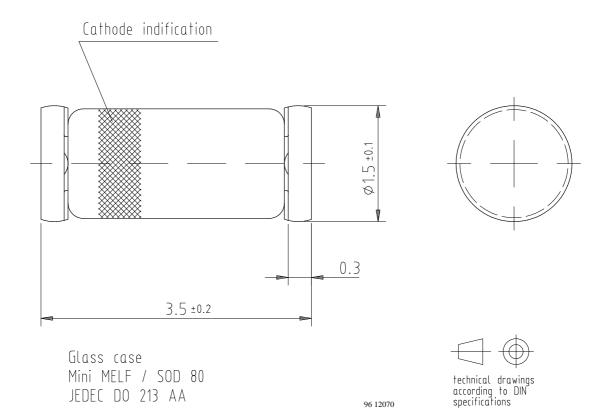


Figure 2. Forward Current vs. Forward Voltage



#### **Dimensions in mm**



# **BAQ33...BAQ35**



#### **Ozone Depleting Substances Policy Statement**

It is the policy of TEMIC TELEFUNKEN microelectronic GmbH to

- 1. Meet all present and future national and international statutory requirements.
- 2. Regularly and continuously improve the performance of our products, processes, distribution and operating systems with respect to their impact on the health and safety of our employees and the public, as well as their impact on the environment.

It is particular concern to control or eliminate releases of those substances into the atmosphere which are known as ozone depleting substances (ODSs).

The Montreal Protocol (1987) and its London Amendments (1990) intend to severely restrict the use of ODSs and forbid their use within the next ten years. Various national and international initiatives are pressing for an earlier ban on these substances.

**TEMIC TELEFUNKEN microelectronic GmbH** semiconductor division has been able to use its policy of continuous improvements to eliminate the use of ODSs listed in the following documents.

- 1. Annex A, B and list of transitional substances of the Montreal Protocol and the London Amendments respectively
- 2. Class I and II ozone depleting substances in the Clean Air Act Amendments of 1990 by the Environmental Protection Agency (EPA) in the USA
- 3. Council Decision 88/540/EEC and 91/690/EEC Annex A, B and C (transitional substances) respectively.

**TEMIC** can certify that our semiconductors are not manufactured with ozone depleting substances and do not contain such substances.

We reserve the right to make changes to improve technical design and may do so without further notice.

Parameters can vary in different applications. All operating parameters must be validated for each customer application by the customer. Should the buyer use TEMIC products for any unintended or unauthorized application, the buyer shall indemnify TEMIC against all claims, costs, damages, and expenses, arising out of, directly or indirectly, any claim of personal damage, injury or death associated with such unintended or unauthorized use.

TEMIC TELEFUNKEN microelectronic GmbH, P.O.B. 3535, D-74025 Heilbronn, Germany Telephone: 49 (0)7131 67 2831, Fax number: 49 (0)7131 67 2423