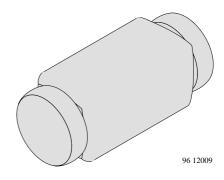


Silicon Epitaxial Planar Diodes

Applications

General purposes



Absolute Maximum Ratings

 $T_j = 25^{\circ}C$

Parameter	Test Conditions	Туре	Symbol	Value	Unit
Peak reverse voltage		BAV200	V _{RRM}	60	V
		BAV201	V _{RRM}	120	V
		BAV202	V _{RRM}	200	V
		BAV203	V _{RRM}	250	V
Reverse voltage		BAV200	VR	50	V
		BAV201	V _R	100	V
		BAV202	VR	150	V
		BAV203	V _R	200	V
Forward current			IF	250	mA
Peak forward surge current	t _p =1s, T _j =25°C		I _{FSM}	1	A
Forward peak current	f=50Hz		I _{FM}	625	mA
Junction temperature			Tj	175	°C
Storage temperature range			T _{stg}	-65+175	°C

Maximum Thermal Resistance

 $T_j = 25^{\circ}C$

Parameter	Test Conditions	Symbol	Value	Unit
Junction ambient on PC board 50mmx50mmx1.6mm		R _{thJA}	500	K/W

Characteristics

 $T_j = 25^{\circ}C$

Parameter	Test Conditions	Туре	Symbol	Min	Тур	Max	Unit
Forward voltage	I _F =100mA		V _F			1	V
Reverse current	V _R =50V	BAV200	I _R			100	nA
	V _R =100V	BAV201	I _R			100	nA
	V _R =150V	BAV202	I _R			100	nA
	V _R =200V	BAV203	I _R			100	nA
Reverse current	$T_{j}=100^{\circ}C, V_{R}=50V$	BAV200	IR			15	μΑ
	$T_j=100$ °C, $V_R=100V$	BAV201	I _R			15	μΑ
	$T_j=100$ °C, $V_R=150V$	BAV202	I _R			15	μΑ
	$T_j=100$ °C, $V_R=200V$	BAV203	IR			15	μΑ
Breakdown voltage	I _R =100µA, t _p /T=0.01, t _p =0.3ms	BAV200	V _(BR)	60			V
		BAV201	V _(BR)	120			V
		BAV202	V _(BR)	200			V
		BAV203	V _(BR)	250			V
Diode capacitance	V _R =0, f=1MHz		CD		1.5		pF
Differential forward resistance	I _F =10mA		r _f		5		Ω
Reverse recovery time	$I_{F}=I_{R}=30\text{mA}, i_{R}=3\text{mA}, R_{L}=100\Omega$		t _{rr}			50	ns

Typical Characteristics ($T_j = 25 \degree C$ unless otherwise specified)

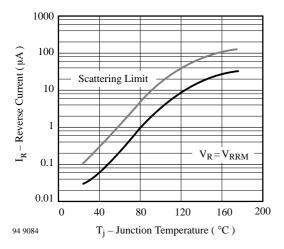


Figure 1. Reverse Current vs. Junction Temperature

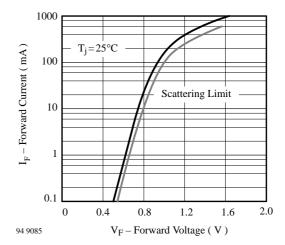


Figure 2. Forward Current vs. Forward Voltage



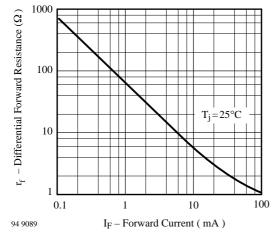
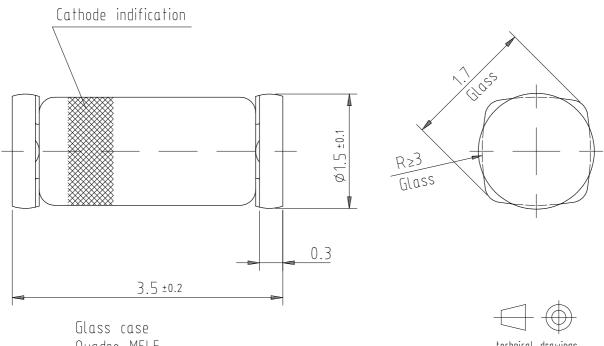


Figure 3. Differential Forward Resistance vs. Forward Current

Dimensions in mm



Quadro MELF similar to JEDEC 213 AA

96 12071

technical drawings according to DIN specifications

Ozone Depleting Substances Policy Statement

It is the policy of **TEMIC TELEFUNKEN microelectronic GmbH** to

- 1. Meet all present and future national and international statutory requirements.
- 2. Regularly and continuously improve the performance of our products, processes, distribution and operating systems with respect to their impact on the health and safety of our employees and the public, as well as their impact on the environment.

It is particular concern to control or eliminate releases of those substances into the atmosphere which are known as ozone depleting substances (ODSs).

The Montreal Protocol (1987) and its London Amendments (1990) intend to severely restrict the use of ODSs and forbid their use within the next ten years. Various national and international initiatives are pressing for an earlier ban on these substances.

TEMIC TELEFUNKEN microelectronic GmbH semiconductor division has been able to use its policy of continuous improvements to eliminate the use of ODSs listed in the following documents.

- 1. Annex A, B and list of transitional substances of the Montreal Protocol and the London Amendments respectively
- 2. Class I and II ozone depleting substances in the Clean Air Act Amendments of 1990 by the Environmental Protection Agency (EPA) in the USA
- 3. Council Decision 88/540/EEC and 91/690/EEC Annex A, B and C (transitional substances) respectively.

TEMIC can certify that our semiconductors are not manufactured with ozone depleting substances and do not contain such substances.

We reserve the right to make changes to improve technical design and may do so without further notice. Parameters can vary in different applications. All operating parameters must be validated for each customer application by the customer. Should the buyer use TEMIC products for any unintended or unauthorized application, the buyer shall indemnify TEMIC against all claims, costs, damages, and expenses, arising out of, directly or indirectly, any claim of personal damage, injury or death associated with such unintended or unauthorized use.

TEMIC TELEFUNKEN microelectronic GmbH, P.O.B. 3535, D-74025 Heilbronn, Germany Telephone: 49 (0)7131 67 2831, Fax number: 49 (0)7131 67 2423