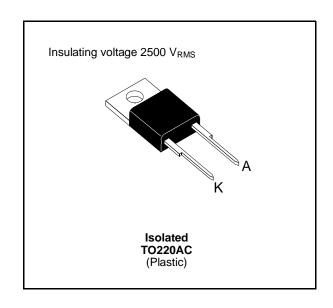


BYT 12PI-1000

FAST RECOVERY RECTIFIER DIODE

- VERY HIGH REVERSE VOLTAGE CAPABILITY
- VERY LOW REVERSE RECOVERY TIME
- VERY LOW SWITCHING LOSSES
- LOW NOISE TURN-OFF SWITCHING
- INSULATED: Capacitance 7pF



SUITABLE APPLICATIONS

- FREE WHEELING DIODE IN CONVERTERS AND MOTOR CONTROL CIRCUITS
- RECTIFIER IN S.M.P.S.

ABSOLUTE MAXIMUM RATINGS

Symbol	Parameter	Value	Unit	
V_{RRM}	Repetitive Peak Reverse Voltage		1000	V
V _{RSM}	Non Repetitive Peak Reverse Voltage		1000	٧
I _{FRM}	Repetive Peak Forward Current	150	А	
I _{F (RMS)}	RMS Forward Current	25	Α	
I _{F (AV)}			12	А
I _{FSM}			75	А
Р			25	W
T _{stg} T _j	Storage and Junction Temperature Range	- 40 to + 150 - 40 to + 150	°C	

THERMAL RESISTANCE

Symbol	Test Conditions	Value	Unit
R _{th (j - c)}	Junction-case	4	°C/W

August 1998 Ed : 1A 1/5

ELECTRICAL CHARACTERISTICS

STATIC CHARACTERISTICS

Synbol	Test Conditions			Тур.	Max.	Unit
I _R	T _j = 25°C	$V_R = V_{RRM}$			50	μΑ
	T _j = 100°C				2.5	mA
V_{F}	T _j = 25°C	I _F = 12A			1.9	V
	T _j = 100°C				1.8	

RECOVERY CHARACTERISTICS

Symbol	Test Conditions				Min.	Тур.	Max.	Unit
t _{rr}	T _j = 25°C	I _F = 1A	$di_F/dt = -15A/\mu s$	$V_R = 30V$			155	ns
		I _F = 0.5A	I _R = 1A	$I_{rr} = 0.25A$			65	

TURN-OFF SWITCHING CHARACTERISTICS (Without Series Inductance)

Symbol	Test Conditions			Тур.	Max.	Unit
t _{IRM}	di _F /dt = - 50A/μs	V _{CC} = 200 V I _F = 12A			200	ns
	$di_F/dt = -100A/\mu s$	$L_p \le 0.05 \mu H$ $T_j = 100$ °C See figure 11		120		
I _{RM}	$di_F/dt = -50A/\mu s$				7.8	Α
	di _F /dt = - 100A/μs			9		

TURN-OFF OVERVOLTAGE COEFFICIENT (With Series Inductance)

Symbol	Test Conditions			Min.	Тур.	Max.	Unit
$C = \frac{V_{RP}}{V_{CC}}$	T _j = 100°C di _F /dt = - 12A/μs	$V_{CC} = 200V$ $L_p = 12\mu H$	$I_F = I_{F (AV)}$ See figure 12			4.5	

To evaluate the conduction losses use the following equations:

 $V_F = 1.47 + 0.026 I_F$ $P = 1.47 \times IF_{(AV)} + 0.026 I_F^2_{(RMS)}$

Figure 1. Low frequency power losses versus average current

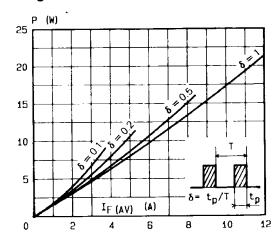


Figure 2. Peak current versus form factor

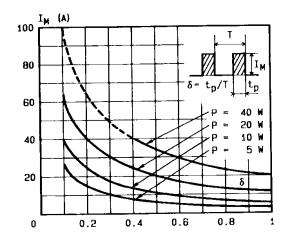


Figure 3. Non repetitive peak surge current versus overload duration

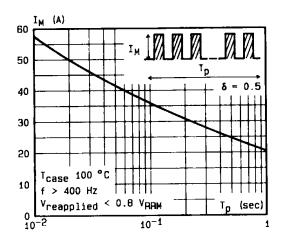


Figure 5. Voltage drop versus forward current

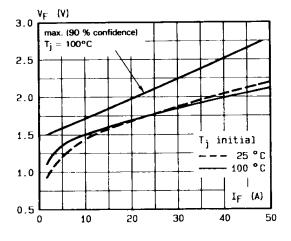


Figure 7. Recovery time versus dif/dt-

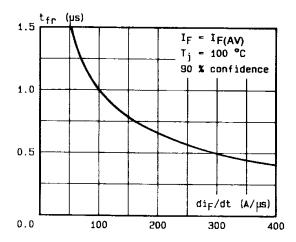


Figure 4. Thermal impedance versus pulse width

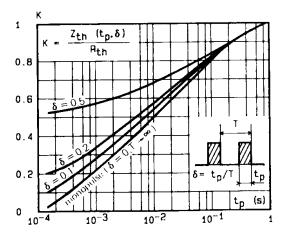


Figure 6. Recovery charge versus di_F/d_{t-}

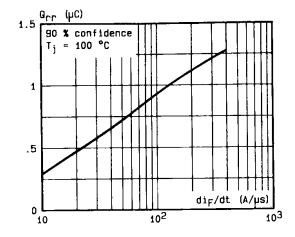
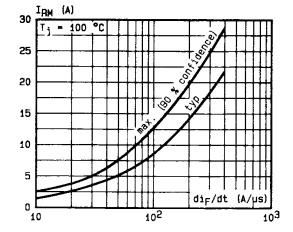


Figure 8. Peak reverse current versus di_F/d_t-



57

Figure 9. Peak forward voltage versus di_F/d_t-

Figure 10. Dynamic parameters versus junction temperature.

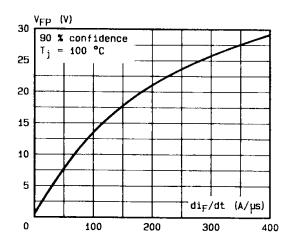


Figure 11. Turn-off switching characteristics (without series inductance).

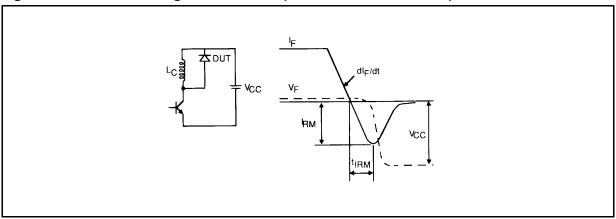
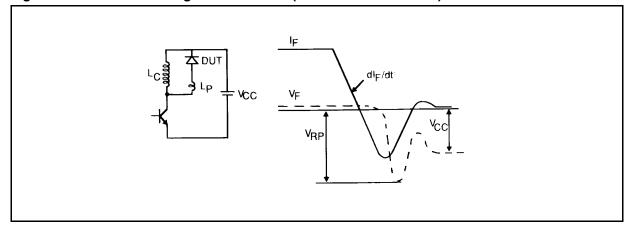


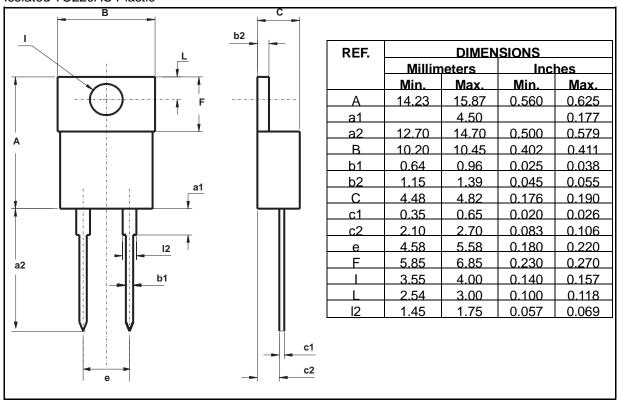
Figure 12. Turn-off switching characteristics (with series inductance)



577

PACKAGE MECHANICAL DATA:

Isolated TO220AC Plastic



■ Marking: type number

Cooling method: by conduction (method C)

■ Weight: 1.86g

Recommended torque value : 80cm. NMaximum torque value : 100cm. N

Information furnished is believed to be accurate and reliable. However, STMicroelectronics assumes no responsibility for the consequences of use of such information nor for any infringement of patents or other rights of third parties which may result from its use. No license is granted by implication or otherwise under any patent or patent rights of STMicroelectronics. Specifications mentioned in this publication are subject to change without notice. This publication strength of the proposed supplied to the proposed

STMicroelectronics products are not authorized for use as critical components in life support devices or systems without express written approval of STMicroelectronics.

The ST logo is a registered trademark of STMicroelectronics

© 1998 STMicroelectronics - Printed in Italy - All rights reserved.

STMicroelectronics GROUP OF COMPANIES

Australia - Brazil - Canada - China - France - Germany - Italy - Japan - Korea - Malaysia - Malta - Mexico - Morocco - The Netherlands Singapore - Spain - Sweden - Switzerland - Taiwan - Thailand - United Kingdom - U.S.A.

