TOSHIBA Schottky Barrier Rectifier Schottky Barrier Type

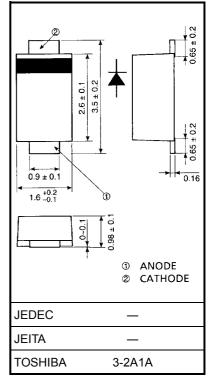
# CRS08

#### Switching Mode Power Supply Applications Portable Equipment Battery Applications

- Forward voltage:  $V_{FM} = 0.36 V (max)$
- Average forward current:  $I_F (AV) = 1.5 A$
- Repetitive peak reverse voltage: VRRM = 30 V
- Suitable for compact assembly due to small surface-mount package "S-FLAT<sup>TM</sup>" (Toshiba package name)

#### Maximum Ratings (Ta = 25°C)

Characteristics	Symbol	Rating	Unit	
Repetitive peak reverse voltage	V <sub>RRM</sub>	30	V	
Average forward current	I <sub>F (AV)</sub>	1.5 (Note)	А	
Peak one cycle surge forward current (non-repetitive)	I <sub>FSM</sub>	30 (50 Hz)	А	
Junction temperature	Tj	-40~125	°C	
Storage temperature	T <sub>stg</sub>	-40~150	°C	



Note:  $T\ell = 86^{\circ}C$ : Rectangular waveform ( $\alpha = 180^{\circ}C$ ), VR = 15 V

Weight: 0.013 g (typ.)

#### **Electrical Characteristics (Ta = 25°C)**

Characteristics	Symbol	Test Condition	Min	Тур.	Max	Unit	
Peak forward voltage	V <sub>FM (1)</sub>	I <sub>FM</sub> = 0.1 A	_	0.23		V	
	V <sub>FM (2)</sub>	I <sub>FM</sub> = 1.0 A		0.32	_		
	V <sub>FM (3)</sub>	I <sub>FM</sub> = 1.5 A		0.345	0.36		
Repetitive peak reverse current	I <sub>RRM (1)</sub>	V <sub>RRM</sub> = 5 V		50	_	μA	
	I <sub>RRM (2)</sub>	V <sub>RRM</sub> = 30 V		_	1.0	mA	
Junction capacitance	Cj	$V_{R} = 10 V, f = 1.0 MHz$		90	_	pF	
Thermal resistance (junction to ambient)	R <sub>th (j-a)</sub>	Device mounted on a ceramic board (soldering land: 2 mm $\times$ 2 mm)	_	_	70	°C/W	
		Device mounted on a glass-epoxy board (soldering land: 6 mm × 6 mm)		_	140		
Thermal resistance (junction to lead)	R <sub>th (j-l)</sub>	—		_	20	°C/W	

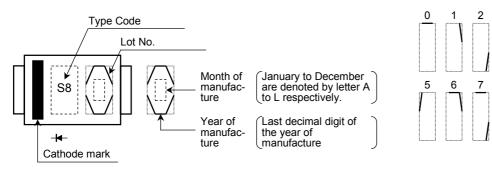
Unit: mm

# TOSHIBA

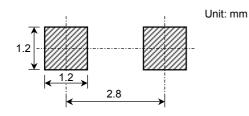
### Marking

#### Following Indicates the Date of Manufacture

3



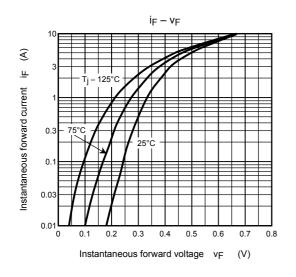
### Standard Soldering Pad

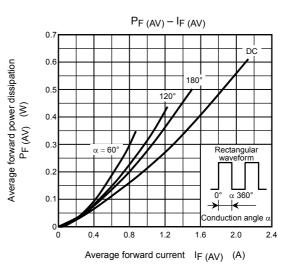


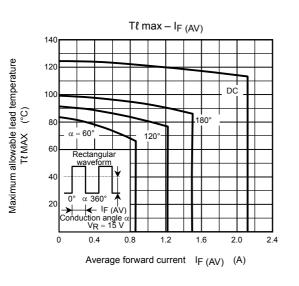
### **Handling Precaution**

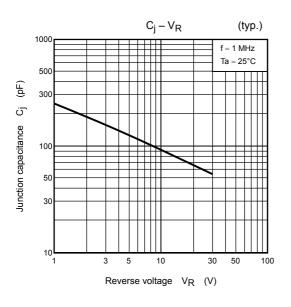
Schottky barrier diodes are having large-reverse-current-leakage characteristic compare to the other rectifier products. This current leakage and improper operating temperature or voltage may cause thermal runaway. Please take forward and reverse loss into consideration when you design.

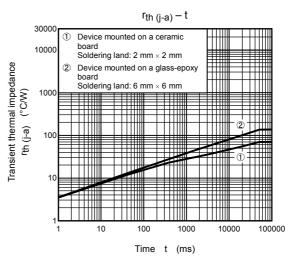
## TOSHIBA

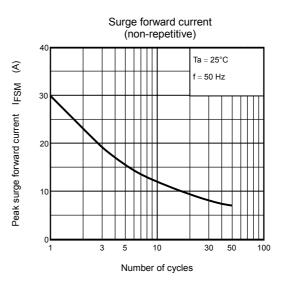




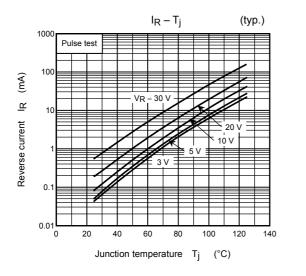


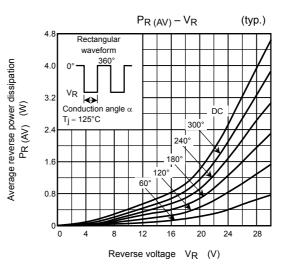






# **TOSHIBA**





#### **RESTRICTIONS ON PRODUCT USE**

Handbook" etc.,

- TOSHIBA is continually working to improve the quality and reliability of its products. Nevertheless, semiconductor devices in general can malfunction or fail due to their inherent electrical sensitivity and vulnerability to physical stress. It is the responsibility of the buyer, when utilizing TOSHIBA products, to comply with the standards of safety in making a safe design for the entire system, and to avoid situations in which a malfunction or failure of such TOSHIBA products could cause loss of human life, bodily injury or damage to property.
  In developing your designs, please ensure that TOSHIBA products are used within specified operating ranges as set forth in the most recent TOSHIBA products specifications. Also, please keep in mind the precautions and conditions set forth in the "Handling Guide for Semiconductor Devices," or "TOSHIBA Semiconductor Reliability"
- The TOSHIBA products listed in this document are intended for usage in general electronics applications (computer, personal equipment, office equipment, measuring equipment, industrial robotics, domestic appliances, etc.). These TOSHIBA products are neither intended nor warranted for usage in equipment that requires extraordinarily high quality and/or reliability or a malfunction or failure of which may cause loss of human life or bodily injury ("Unintended Usage"). Unintended Usage include atomic energy control instruments, airplane or spaceship instruments, transportation instruments, traffic signal instruments, combustion control instruments, medical instruments, all types of safety devices, etc.. Unintended Usage of TOSHIBA products listed in this document shall be made at the customer's own risk.
- The information contained herein is presented only as a guide for the applications of our products. No responsibility is assumed by TOSHIBA CORPORATION for any infringements of intellectual property or other rights of the third parties which may result from its use. No license is granted by implication or otherwise under any intellectual property or other rights of TOSHIBA CORPORATION or others.
- The information contained herein is subject to change without notice.