MAZ7000 Series (MA7000 Series)

Silicon planar type

For stabilization of power supply

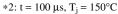
■ Features

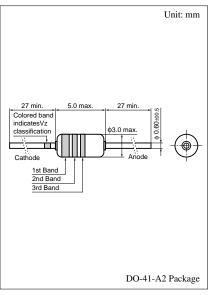
- Large power dissipation P_{tot} (800 mW)
- Allowing to supply with the radial taping

■ Absolute Maximum Ratings $T_a = 25$ °C

Parameter	Symbol	Rating	Unit
Repetitive peak forward current	I_{FRM}	200	mA
Total power dissipation *1	P _{tot}	800	mW
Non-repetitive reverse surge power dissipation *2	P _{ZSM}	60	W
Junction temperature	T _j	200	°C
Storage temperature	T_{stg}	-55 to +200	°C

Note) *1: $P_{tot} = 800 \text{ mW}$ achieved with a printed circuit board





Color indication of V_Z rank classification

Rank	Α	В
Color	Blue	Red

■ Common Electrical Characteristics $T_a = 25$ °C *1

Parameter	Symbol		Conditions	Min	Тур	Max	Unit	
Forward voltage	V_{F}	$I_F = 20$	0 mA			1.0	V	
Zener voltage*2	V_{Z}	I _Z	Specified value -				V	
Zener operating resistance	R _Z	Iz	Specified value	r to the l	ist of the		Ω	
Reverse current	I_R	V _R	Specified value	trical cha			μА	
Temperature coefficient of zener voltage*3	S _Z	I _Z	Specified value	in part n	umbers _		mV/°C	
Terminal capacitance	C _t	V _R	Specified value -					pF

Note) 1. Rated input/output frequency: 5 MHz

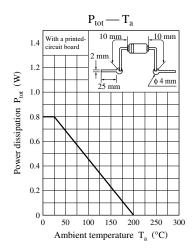
- $2. *1: The \ V_Z \ value \ is \ for \ the \ temperature \ of \ 25^{\circ}C. \ In \ other \ cases, carry \ out \ the \ temperature \ compensation.$
 - *2 : Guaranteed at 20 ms after power application.
 - *3 : $T_i = 25^{\circ}C$ to $150^{\circ}C$

\blacksquare Electrical characteristics within part numbers $T_a = 25 ^{\circ} C$

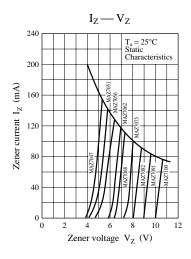
Part number	Ze	ner volta	age	Reve		oper	ner ating tance	Temperature coefficient of zener voltage				Marking symbol		
	V _Z			I _R (μA)		Rz	$R_Z(\Omega)$		V/°C)	C _t (pF)	(Color indication)			
	Min	Max	I _Z (mA)	Max	V _R (V)	Max	I _Z (mA)	Тур	I _Z (mA)	$\begin{array}{c} C_t (pF) \\ (V_R = 0 V) \\ f = 1 MHz \\ Typ \end{array}$	1et	1st. 2nd. 3rd.	3rd.	
MAZ7051	4.8	5.4	(- Tricari	(-)	111627	(,	. , , ,	()	- 71-	131.	ZIIG.	oru.	
MAZ70510A	4.8	5.15	40	20	1	10	40	0	40	200	Green	Brown	Brown	
MAZ70510B	5.05	5.4												
MAZ7056	5.2	6.0												
MAZ70560A	5.3	5.7	40	20	2	8	40	1.5	40	180	Green	Blue	Blue	
MAZ70560B	5.6	6.0	10		_		10	1.5	10	100	Green	Bide	Bide	
MAZ7062	5.8	6.6												
MAZ70620A	5.8	6.2	40	20	3	6	40	2.4	40	330	Blue	Red	Red	
MAZ70620B	6.1	6.5	1 40	20	3	"	10	2.4	40	330	Diuc	Red	Red	
MAZ7068	6.4	7.2												
MAZ70680A	6.4	6.8	40	10	3	6	40	3.1	40	280	Blue	Gray	Gray	
MAZ70680B	6.7	7.1	40	10	3	0	40	3.1	40					
MAZ70080B MAZ7075	7.0	7.1												
MAZ70750A			40	10	2	_	40	20	40	250	Dumla	Cmaam	Cmaam	
	7.0	7.45	40	10	3	5	40	3.8	40	250	Purple	Green	Green	
MAZ70750B	7.35	7.8												
MAZ7082	7.7	8.7	40	40	10		_	10	4.5	40	220		D 1	ъ.
MAZ70820A	7.7	8.2		10	4	5	40	4.5	40	230	Gray	Red	Red	
MAZ70820B	8.1	8.6												
MAZ7091	8.5	9.6	40	10 10	10			40	- 4	40	220	****	_	_
MAZ70910A	8.5	9.05		10	10 5	6	40	5.4	40	220	White	Brown	Brown	
MAZ70910B	8.95	9.5												
MAZ7100	9.4	10.6			10 5	_	_	40		40	220	_	l	
MAZ71000A	9.4	10.0	40	10	7	6	40	6.3	40	220	Brown	Black	_	
MAZ71000B	9.9	10.5												
MAZ7110	10.4	11.6		5	ı _	8	20	7.4	20	160	Brown	Brown	_	
MAZ71100A	10.4	11.05	20		7									
MAZ71100B	10.85	11.5												
MAZ7120	11.4	12.7			_	_								
MAZ71200A	11.4	12.1	20	5	8	8	20	8.4	20	160	Brown	Red	—	
MAZ71200B	11.9	12.6												
MAZ7130	12.4	14.1												
MAZ71300A	12.4	13.25	20	5	9	10	20	9.4	20	155	Brown	Orange	—	
MAZ71300B	13.15	14.0												
MAZ7150	13.8	15.6												
MAZ71500A	13.8	14.7	20	5	10	12	20	11.4	20	150	Brown	Green	—	
MAZ71500B	14.5	15.4												
MAZ7160	15.3	17.1												
MAZ71600A	15.3	16.3	20	5	11	12	20	12.5	20	135	Brown	Blue	—	
MAZ71600B	16.1	17.1												
MAZ7180	16.8	19.1												
MAZ71800A	16.8	18.0	20	5	12	15	20	14.5	20	110	Brown	Gray	—	
MAZ71800B	17.8	19.0												
MAZ7200	18.8	21.2												
MAZ72000A	18.8	20.0	20	5	14	15	20	16.6	20	100	Red	Black	_	
MAZ72000B	19.8	21.0	1											

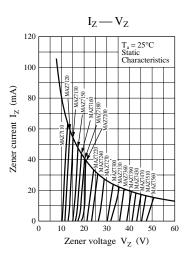
■ Electrical characteristics within part numbers (continued) $T_a = 25$ °C

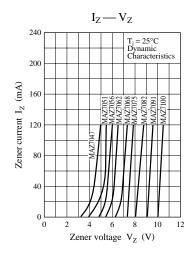
Part number	Ze	ner volta	age	Reve		oper	ner ating tance	coeffic	nperature ifficient of er voltage		Marking symbol		
r art riamber	V _Z (V)		I _R (μA)		$R_Z(\Omega)$		S _Z (mV/°C)		$C_t (pF)$ $(V_B = 0 V)$	(Color indication)			
	N 4:	M	I _Z		V _R			Т	I _Z	f = 1 MHz			
	Min	Max	(mA)	Max	(V)	Max	(mA)	Тур	(mA)	Тур	1st.	2nd.	3rd.
MAZ7220	20.8	23.3											
MAZ72200A	20.8	22.15	10	5	15	20	10	18.6	10	95	Red	Red	_
MAZ72200B	21.85	23.2											
MAZ7240	22.8	25.6											
MAZ72400A	22.8	24.35	10	5	16	20	10	20.7	10	90	Red	Yellow	_
MAZ72400B	24.15	25.6											
MAZ7270	25.1	28.9											
MAZ72700A	25.1	27.0	10	2	18	25	10	23.8	10	85	Red	Purple	_
MAZ72700B	26.9	28.9											
MAZ7300	28.0	32.0											
MAZ73000A	28.0	30.1	10	2	20	25	10	26.9	10	80	Orange	Black	_
MAZ73000B	29.9	32.0											
MAZ7330	31.0	35.0											
MAZ73300A	31.0	33.14	10	2	22	30	10	30.0	10	75	Orange	Orange	_
MAZ73300B	32.86	35.0											
MAZ7360	34.0	38.0											
MAZ73600A	34.0	36.16	10	2	24	30	10	33.4	10	70	Orange	Blue	_
MAZ73600B	35.84	38.0											
MAZ7390	37.0	41.0	10	5	26	50	10	36.3	10	65	Orange	White	
MAZ7430	40.0	46.0	10	5	29	50	10	41.1	10	60		Orange	_
MAZ7470	44.0	50.0	10	5	31	50	10	44.9	10	55	Yellow	Purple	_
MAZ7510	48.0	54.0	10	5	33	50	10	48.6	10	50	Green	Brown	_
MAZ7560	52.0	60.0	10	5	35	50	10	54.9	10	45	Green	Blue	

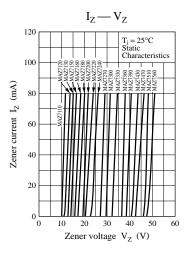


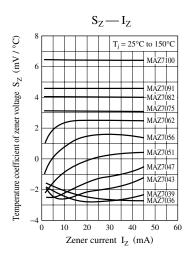
SKE00006BED 3

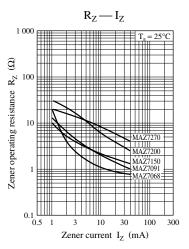












Request for your special attention and precautions in using the technical information and semiconductors described in this material

- (1) An export permit needs to be obtained from the competent authorities of the Japanese Government if any of the products or technologies described in this material and controlled under the "Foreign Exchange and Foreign Trade Law" is to be exported or taken out of Japan.
- (2) The technical information described in this material is limited to showing representative characteristics and applied circuit examples of the products. It does not constitute the warranting of industrial property, the granting of relative rights, or the granting of any license.
- (3) The products described in this material are intended to be used for standard applications or general electronic equipment (such as office equipment, communications equipment, measuring instruments and household appliances).
 - Consult our sales staff in advance for information on the following applications:
 - Special applications (such as for airplanes, aerospace, automobiles, traffic control equipment, combustion equipment, life support systems and safety devices) in which exceptional quality and reliability are required, or if the failure or malfunction of the products may directly jeopardize life or harm the human body.
 - Any applications other than the standard applications intended.
- (4) The products and product specifications described in this material are subject to change without notice for reasons of modification and/or improvement. At the final stage of your design, purchasing, or use of the products, therefore, ask for the most up-to-date Product Standards in advance to make sure that the latest specifications satisfy your requirements.
- (5) When designing your equipment, comply with the guaranteed values, in particular those of maximum rating, the range of operating power supply voltage and heat radiation characteristics. Otherwise, we will not be liable for any defect which may arise later in your equipment.
 Even when the products are used within the guaranteed values, redundant design is recommended, so that such equipment may not violate relevant laws or regulations because of the function of our products.
- (6) When using products for which dry packing is required, observe the conditions (including shelf life and after-unpacking standby time) agreed upon when specification sheets are individually exchanged.
- (7) No part of this material may be reprinted or reproduced by any means without written permission from our company.

Please read the following notes before using the datasheets

- A. These materials are intended as a reference to assist customers with the selection of Panasonic semiconductor products best suited to their applications.
 - Due to modification or other reasons, any information contained in this material, such as available product types, technical data, and so on, is subject to change without notice.
 - Customers are advised to contact our semiconductor sales office and obtain the latest information before starting precise technical research and/or purchasing activities.
- B. Panasonic is endeavoring to continually improve the quality and reliability of these materials but there is always the possibility that further rectifications will be required in the future. Therefore, Panasonic will not assume any liability for any damages arising from any errors etc. that may appear in this material.
- C. These materials are solely intended for a customer's individual use. Therefore, without the prior written approval of Panasonic, any other use such as reproducing, selling, or distributing this material to a third party, via the Internet or in any other way, is prohibited.