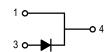
SWITCHMODE™ Power Rectifier

. . . designed for use in switching power supplies, inverters and as free wheeling diodes, these state—of—the—art devices have the following features:

- Ultrafast 100 Nanosecond Recovery Time
- 175°C Operating Junction Temperature
- High Voltage Capability to 400 Volts
- Low Forward Voltage Drop
- · High Temperature Glass Passivated Junction

Mechanical Characteristics

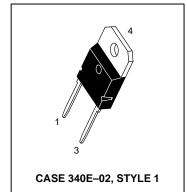
- · Case: Epoxy, Molded
- Weight: 4.3 grams (approximately)
- Finish: All External Surfaces Corrosion Resistant and Terminal Leads are Readily Solderable
- Lead Temperature for Soldering Purposes: 260°C Max. for 10 Seconds
- Shipped 30 Units Per Plastic Tube
- Marking: U3040



MUR3040

Motorola Preferred Device

ULTRAFAST RECTIFIERS
30 AMPERES
400 VOLTS



MAXIMUM RATINGS

Rating	Symbol	Max	Unit
Peak Repetitive Reverse Voltage Working Peak Reverse Voltage DC Blocking Voltage	VRRM VRWM VR	400	Volts
Average Rectified Forward Current T _C = 70°C	IF(AV)	30	Amps
Peak Repetitive Forward Current (Rated V _R , Square Wave, 20 kHz) T _C = 150°C	IFRM	30	Amps
Non Repetitive Peak Surge Current (Surge applied at rated load conditions halfwave, single phase, 60 Hz)	IFSM	300	Amps
Operating Junction Temperature and Storage Temperature	T _J , T _{stg}	-65 to +175	°C

THERMAL CHARACTERISTICS

Thermal Resistance, Junction to Case	ReJC	1.0	°C/W
·	1		

ELECTRICAL CHARACTERISTICS

Instantaneous Forward Voltage (1) @ I _F = 30 Amps, T _C = 100°C @ I _F = 30 Amps, T _C = 25°C	VF	1.4 1.5	Volts
Instantaneous Reverse Current (1) @ Rated dc Voltage, T _C = 100°C @ Rated dc Voltage, T _C = 25°C	I _R	6.0 35	mA μA
Reverse Recovery Time I _F = 1.0 Amp, dl/dt = 15 Amp/μs	^t RR	100	ns

⁽¹⁾ Pulse Test: Pulse Width = 300 μs , Duty Cycle $\leq 2.0\%$

SWITCHMODE is a trademark of Motorola Inc.

Preferred devices are Motorola recommended choices for future use and best overall value.

Rev 3



TYPICAL ELECTRICAL CHARACTERISTICS

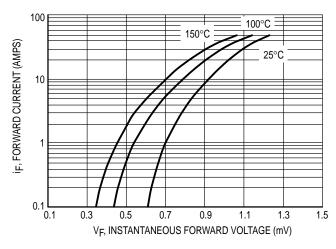


Figure 1. Typical Forward Voltage

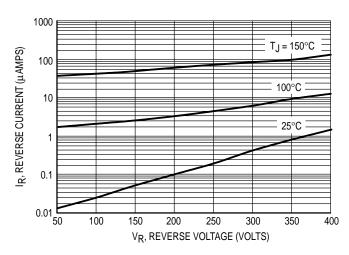


Figure 2. Typical Reverse Current

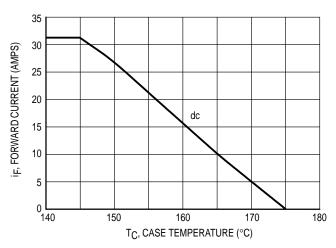


Figure 3. Current Derating, Case

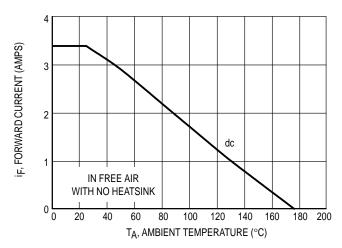
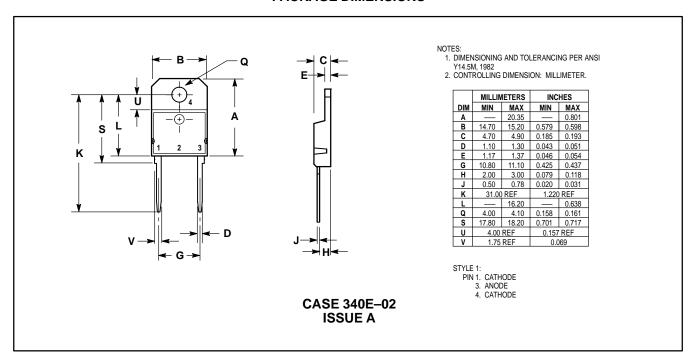


Figure 4. Current Derating, Ambient

2 Rectifier Device Data

PACKAGE DIMENSIONS



Rectifier Device Data 3

MUR3040

Motorola reserves the right to make changes without further notice to any products herein. Motorola makes no warranty, representation or guarantee regarding the suitability of its products for any particular purpose, nor does Motorola assume any liability arising out of the application or use of any product or circuit, and specifically disclaims any and all liability, including without limitation consequential or incidental damages. "Typical" parameters which may be provided in Motorola. data sheets and/or specifications can and do vary in different applications and actual performance may vary over time. All operating parameters, including "Typicals" must be validated for each customer application by customer's technical experts. Motorola does not convey any license under its patent rights nor the rights of others. Motorola products are not designed, intended, or authorized for use as components in systems intended for surgical implant into the body, or other applications intended to support or sustain life, or for any other application in which the failure of the Motorola product could create a situation where personal injury or death may occur. Should Buyer purchase or use Motorola products for any such unintended or unauthorized application, Buyer shall indemnify and hold Motorola and its officers, employees, subsidiaries, affiliates, and distributors harmless against all claims, costs, damages, and expenses, and reasonable attorney fees arising out of, directly or indirectly, any claim of personal injury or death associated with such unintended or unauthorized use, even if such claim alleges that Motorola was negligent regarding the design or manufacture of the part. Motorola and (M) are registered trademarks of Motorola, Inc. Motorola, Inc. is an Equal Opportunity/Affirmative Action Employer.

Mfax is a trademark of Motorola, Inc.

How to reach us:

JAPAN: Nippon Motorola Ltd.: SPD, Strategic Planning Office, 4-32-1, USA/EUROPE/Locations Not Listed: Motorola Literature Distribution; P.O. Box 5405, Denver, Colorado 80217. 1-303-675-2140 or 1-800-441-2447

Nishi-Gotanda, Shinagawa-ku, Tokyo 141, Japan. 81-3-5487-8488

Customer Focus Center: 1-800-521-6274

Mfax™: RMFAX0@email.sps.mot.com - TOUCHTONE 1-602-244-6609 - US & Canada ONLY 1-800-774-1848 Motorola Fax Back System

ASIA/PACIFIC: Motorola Semiconductors H.K. Ltd.; 8B Tai Ping Industrial Park, 51 Ting Kok Road, Tai Po, N.T., Hong Kong. 852-26629298

- http://sps.motorola.com/mfax/

HOME PAGE: http://motorola.com/sps/



MUR3040/D