

TOSHIBA HIGH EFFICIENCY DIODE STACK (HED) SILICON EPITAXIAL TYPE

20DL2C48A,U20DL2C48A,20FL2C48A,U20FL2C48A

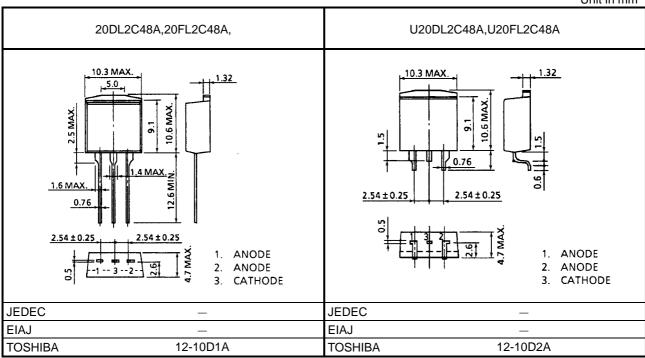
SWITCHING MODE POWER SUPPLY APPLICATION CONVERTER & CHOPPER APPLICATION

• Repetitive Peak Reverse Voltage : VRRM=200, 300V

• Average Output Rectified Current : $I_0=20A$ • Ultra Fast Reverse-Recovery Time : $t_{rr}=35$ ns Max.

• Low Switching Losses and Output Noise.

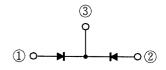
Unit in mm



MAXIMUM RATINGS (Ta = 25°C)

CHARACTE	RISTIC	SYMBOL	RATING	UNIT	
	20DL2C48A		200	V	
Repetitive Peak Reverse Voltage	U20DL2C48A	VRRM	200		
	20FL2C48A	VRRM	300	V	
	U20FL2C48A		300		
Average Output Rectified Current		IO	20	Α	
Peak One Cycle Surge Forward Current		Iron	100 (50Hz)	Α	
		IFSM	110 (60Hz)	A	
Junction Temparature		Tj	-40~150	°C	
Storage Temparature Range		T _{stg}	-40~150	°C	

POLARITY




ELECTRICAL CHARACTERISTICS (Ta = 25°C)

CHARACTERISTIC		SYMBOL	TEST CONDITION	MIN.	TYP.	MAX.	UNIT
Peak Forward Voltage	20DL2C48A U20DL2C48A	V=14	Jr. 4-100	_	_	0.98	V
	20FL2C48A U20FL2C48A	VFM	IFM=10A	_	_	1.3	V
Repetitive Peak Reverse Current		I _{RRM}	V _{RRM} =Rated	_	_	50	μΑ
Reverse Recovery Time		t _{rr}	I _F =2A, di / dt=-50A / μs	_	_	35	ns
Forward Recovery Time		tfr	IF=1A	_	_	100	ns
Thermal Resistance		R _{th} (j-c)	DC Total	_	_	1.6	°C/W

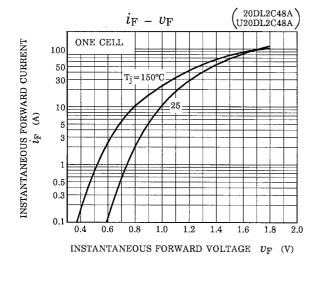
2

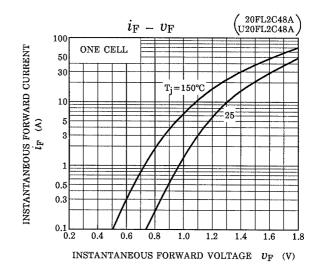
V_{FM}, I_{RRM}, t_{rr}, t_{fr} : A Value of one cell.

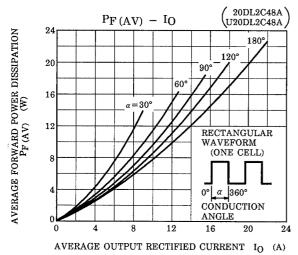
MARKING

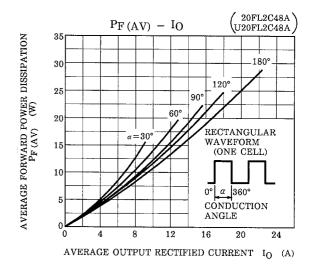


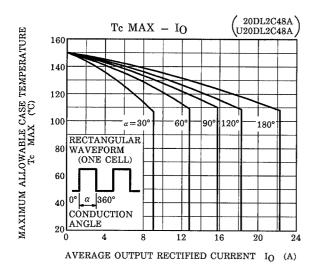
* 1	MARK	20DL2C	TYPE	20DL2C48A, U20DL2C48A		
'	IVIARK	20FL2C	IIFL	20FL2C48A, U20FL2C48A		
* 2	Α					
* 3	Lot Number Month (Starting from Alphabet A) Year (Last Number of the Cristian Era)					

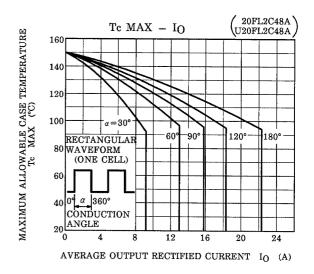




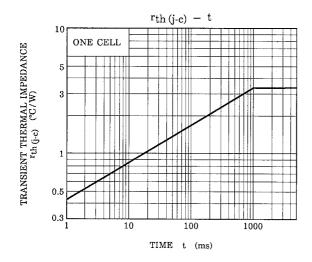


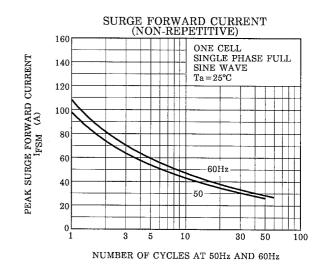


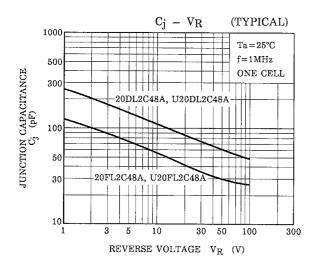




3







RESTRICTIONS ON PRODUCT USE

000707EAA

- TOSHIBA is continually working to improve the quality and reliability of its products. Nevertheless, semiconductor devices in general can malfunction or fail due to their inherent electrical sensitivity and vulnerability to physical stress. It is the responsibility of the buyer, when utilizing TOSHIBA products, to comply with the standards of safety in making a safe design for the entire system, and to avoid situations in which a malfunction or failure of such TOSHIBA products could cause loss of human life, bodily injury or damage to property.
 In developing your designs, please ensure that TOSHIBA products are used within specified operating ranges as set forth in the most recent TOSHIBA products specifications. Also, please keep in mind the precautions and conditions set forth in the "Handling Guide for Semiconductor Devices," or "TOSHIBA Semiconductor Reliability Handbook" etc..
- The TOSHIBA products listed in this document are intended for usage in general electronics applications (computer, personal equipment, office equipment, measuring equipment, industrial robotics, domestic appliances, etc.). These TOSHIBA products are neither intended nor warranted for usage in equipment that requires extraordinarily high quality and/or reliability or a malfunction or failure of which may cause loss of human life or bodily injury ("Unintended Usage"). Unintended Usage include atomic energy control instruments, airplane or spaceship instruments, transportation instruments, traffic signal instruments, combustion control instruments, medical instruments, all types of safety devices, etc.. Unintended Usage of TOSHIBA products listed in this document shall be made at the customer's own risk.
- The information contained herein is presented only as a guide for the applications of our products. No
 responsibility is assumed by TOSHIBA CORPORATION for any infringements of intellectual property or other
 rights of the third parties which may result from its use. No license is granted by implication or otherwise under
 any intellectual property or other rights of TOSHIBA CORPORATION or others.
- The information contained herein is subject to change without notice.