# New Jersey Semi-Conductor Products, Inc.

20 STERN AVE. SPRINGFIELD, NEW JERSEY 07081 U.S.A.

TELEPHONE: (973) 376-2922

(212) 227-6005

FAX: (973) 376-8960

## RECTIFIERS

High Efficiency, 30A Center-Tap

UES2601 UES2602 UES2603 UES2601HR2 UES2602HR2 UES2603HR2

#### **FEATURES**

- Very Low Forward Voltage
- Very Fast Switching Speed
- Convenient Package
- High Surge
- Low Thermal Resistance
- Mechanically Rugged
- Both Polarities Available

#### DESCRIPTION

This series combines two high efficiency devices into one package, simplifying installation, reducing heat sink requirements and the need to purchase matched components.

#### **ABSOLUTE MAXIMUM RATINGS**

Peak Inverse Voltage, UES2601, UES2601 HR2	
Peak Inverse Voltage, UES2602, UES2602HR2	
Peak Inverse Voltage, UE\$2603, UE\$2603HR2	
Maximum Average D.C. Output Current at T <sub>C</sub> = 100°C	30A
Non-Repetitive Sinusoidal Surge Current 8.3 ms	
Thermal Resistance, Junction to Case	
Operating and Storage Temperature Range	

#### POWER CYCLING

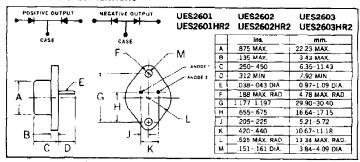
These devices possess the unique ability to pass many thousands of cycles of a stress test designed to evaluate the integrity of the bonding systems used in the construction of power rectifiers.

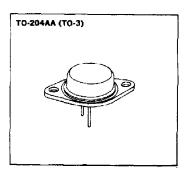
In this stress test, the case of the device is not heat sunk. Full rated forward current is supplied to force a case temperature increase at least 75°C, at which time, the current is removed and the case allowed to cool. The cycle is repeated a minimum of 5,000 times to simulate equipment being turned on and off. Extended power cycling tests demonstrate a product capability in excess of 25,000 cycles.

#### SWITCHING CHARACTERISTICS

The switching times of these ultra-fast rectifiers increase relatively little, with temperature or at different currents. Even in severe applications, such as catch diodes for switching regulators and output rectifiers for high frequency square wave inverters, these devices switch many times faster than the fastest associated transistors. Thus, the stresses on and powers dissipated in the switching transistors are substantially less than when using other rectifiers.

#### MECHANICAL SPECIFICATIONS





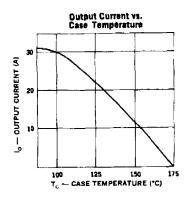
NJ Semi-Conductors reserves the right to change test conditions, parameter limits and package dimensions without notice. Information furnished by NJ Semi-Conductors is believed to be both accurate and reliable at the time of going to press. However, NJ Semi-Conductors assumes no responsibility for any errors or omissions discovered in its use. NJ Semi-Conductors encourages customers to verify that datasheets are current before placing orders.

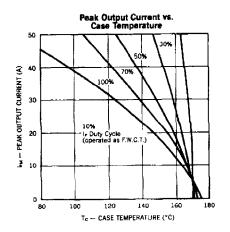
**Quality Semi-Conductors** 

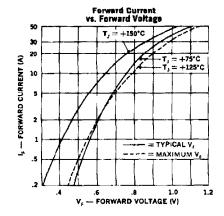
#### ELECTRICAL SPECIFICATIONS

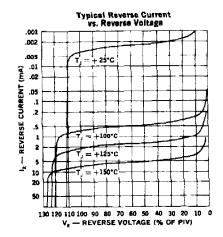
Туре	PIV				mum Current P	Maximum Reverse Recovery
			T <sub>c</sub> = 125°C	T <sub>C</sub> = 25°C	T <sub>C</sub> = 125°C	Time*
UES2601/2601HR2 UES2602/2602HR2 UES2603/2603HR2	50V 100V 150V	.930V @ 15A t, = 300µS	.825V @ 15A t <sub>p</sub> = 300μS	20μΑ	4mA	35nS

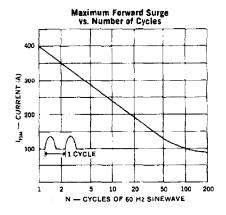
<sup>\*</sup> Measured in circuit  $l_{\rm F}=0.5{\rm A},\ l_{\rm R}=1{\rm A},\ l_{\rm REC}=0.25{\rm A}$ 

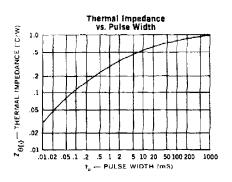


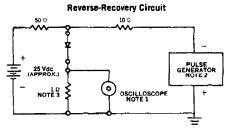












- NOTES:
  1. Oscilloscope: Rise time ≤ 3ns; input impedance = 500.
  2. Pulse Generator: Rise time ≤ 8ns; source impedance 10Ω.
  3. Current viewing resistor, non-inductive, coexist recommended.

### OPTIONAL HIGH RELIABILITY (HR2) SCREENING

The following tests are performed on 100% of the devices specified UES2601HR2, 2HR2, 3HR2.

	SCREEN	MIL-STD-750 METHOD	CONDITIONS
1.	High Temperature	1032	24 Hours @ T <sub>A</sub> = 150°C
2.	Thermal Shock (Temperature Cycling)	1051	F, 20 Cycles, -55 to +150°C. No dwell required @ 25°C, t ≥ 10 min. at extremes.
3.	Hermetic Seal a. Fine b. Gross	1071	H, Helium C, Liquid
4.	Thermal Impedance		Sage Test
5.	Interim Electrical Parameters	GO/NO GO	V <sub>F</sub> and I <sub>R</sub> @ 25°C
6.	High Temperature Reverse Bias (HTR8)	1038	A, 48 Hours, T <sub>C</sub> = 125°C, V <sub>R</sub> = 80% of rating
7.	Final Electrical Parameters	GO/NO GO	V <sub>F</sub> and I <sub>R</sub> @ 25°C